lingoda

Checking in

VOCABULARY

LEVEL Beginner NUMBER A2_2025V_EN LANGUAGE English

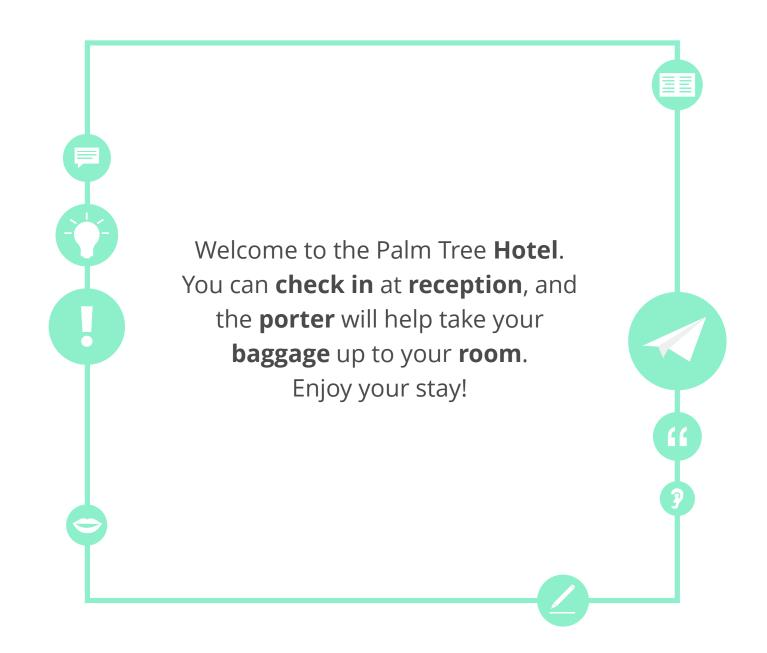




Goals

- Can describe the check-in process at a hotel and share my previous experience of staying at a hotel.
- Can identify and list items that are found in a hotel room.







hotel

sightseeing

tourist

city



booking

baggage

room

key



Going on a trip



I'm going on a short vacation to my favourite city - Amsterdam!

I've made a booking for three nights in a small hotel.





On vacation



Turn the key to open the door.

You can leave your baggage in the room.





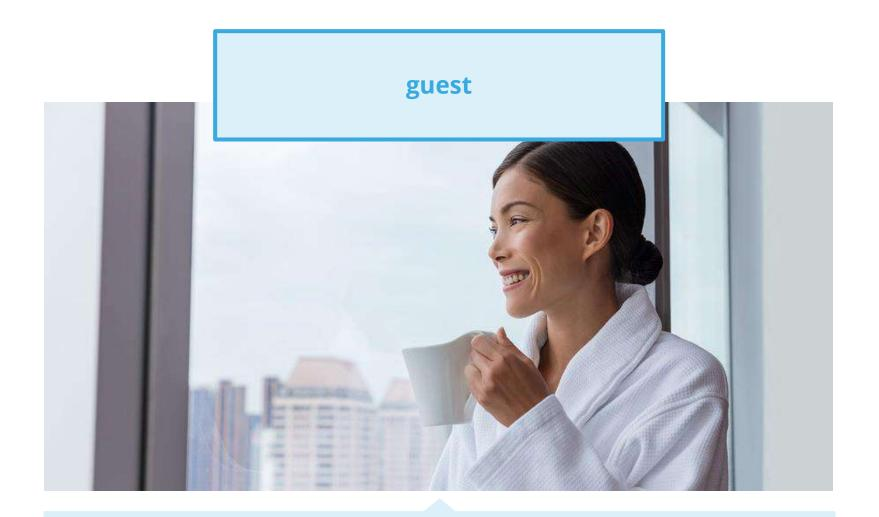
Every tourist has a selfie-stick these days!

I always go sightseeing on the first day of a trip.






Ring the bell at **reception** for service.




It's important to keep the **guests** happy.






The receptionist will help you to check in.




The **porter** will help you carry your baggage.

lift



Your room is on a high floor, so it would be best to take the lift.



I'm sorry, your room isn't ready. You can wait in the lounge.





There is a **buffet** dinner in the restaurant from seven o'clock.



We hope you enjoy your stay



All guests should check in at reception on arrival.

The porter will take your luggage in the lift.





You can relax in the lounge and read a newspaper.

Help yourself to the buffet breakfast each morning.





Match the words

1. reception

4. guest

2. key

5. buffet

3. lounge

6. lift



























Match the sentences

i. This going on a short vacation	1.	ľm	going	on	а	short vacation
-----------------------------------	----	----	-------	----	---	----------------

a. will help you with your baggage.

2. I've made a booking...

b. at reception.

3. You can check in...

c. to the fourth floor.

4. The porter...

d. for three nights in a small hotel.

5. Take the lift...

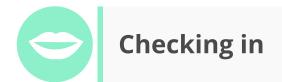
e. to the buffet breakfast in the morning.

6. You can relax...

f. to my favourite city.

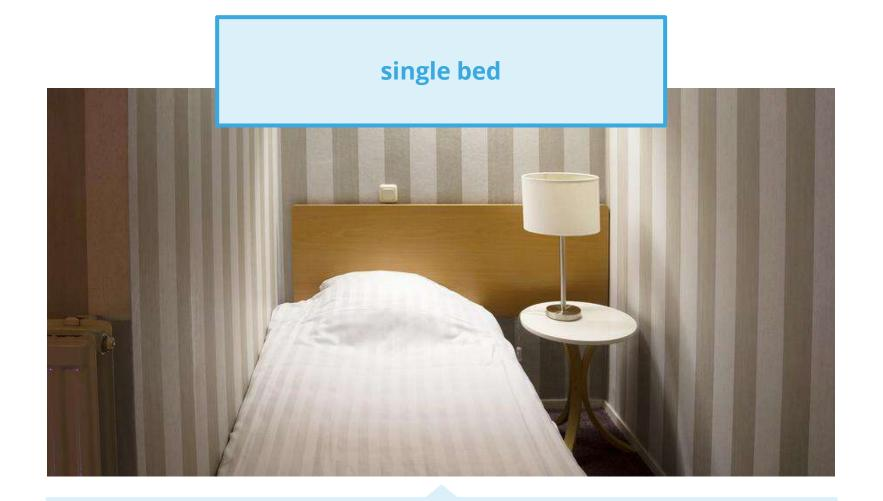
7. Help yourself...

g. and read a newspaper in the lounge.



Tell a classmate or your teacher about the last time you checked in to a hotel.



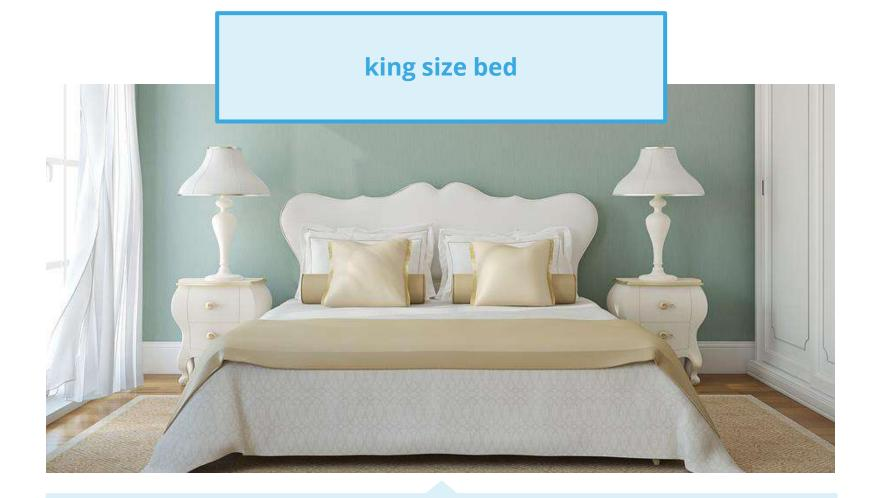


I don't like to sleep in a **single bed**.

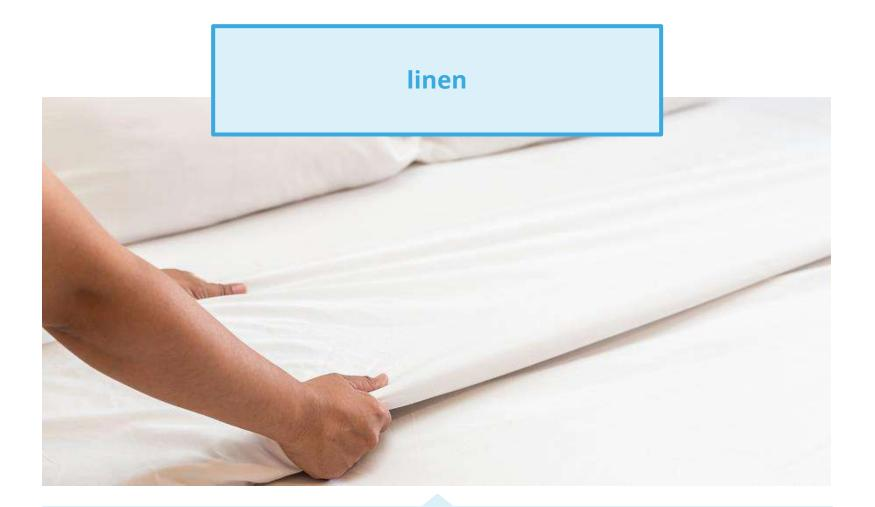
double bed



I have a **double bed** in my bedroom.




Our hotel had a king size bed!



I love the smell of fresh bed linen.



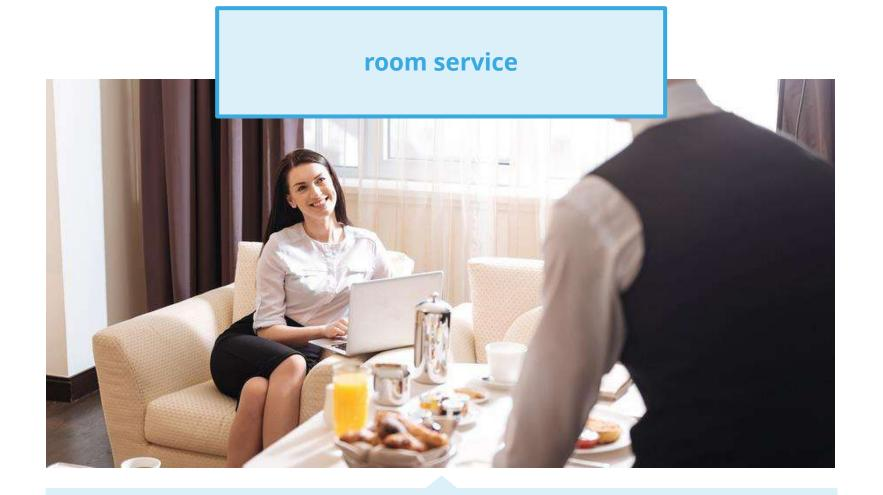


Please can I have fresh **towels**?

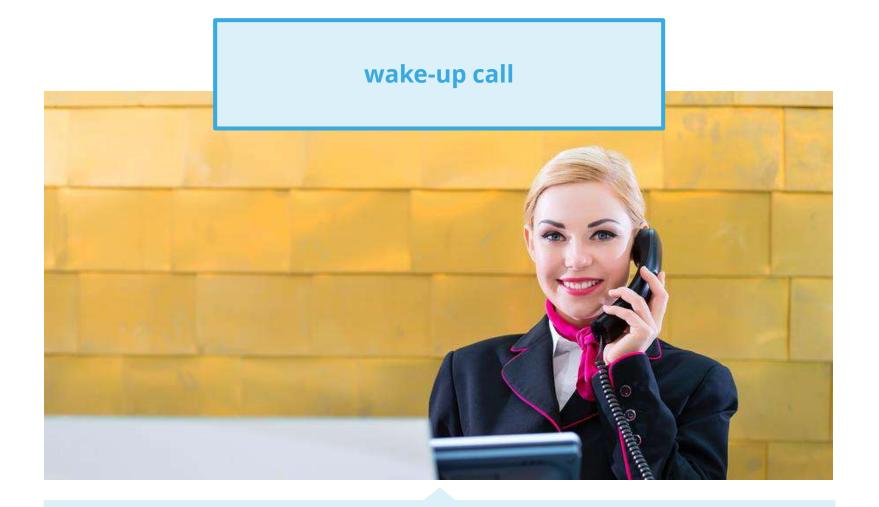
safe



I keep my important belongings in a **safe** in my wardrobe.



Room service is a bit expensive, but sometimes it's worth it!



The receptionist is going to give me a **wake-up call** at 7am so I don't miss my plane.



Choosing a room



A twin room has two single beds.

A standard room usually has a double or king size bed.





Enjoy your stay



Housekeeping will provide you with fresh linen and towels each day.

You can store your valuables in the safe.





You can order room service by dialling 01# on your phone.

We can give you a wake-up call if you have an early departure.





Think of all the things you would expect to find in a hotel room.





Complete the dialogue





you got a ______?

Very soon, sir. Housekeeping is just changing the linen and giving you fresh _______. Would you like a double bed or ______ size bed?

Yes, sir. It's in the wardrobe. You can choose your own password. Would you like a ______ up call?

Good afternoon, sir. Welcome to the Palm Tree Hotel. Have

Yes, I made a booking online. The name is Smith. When will
my be ready?
<i>y</i>
King size, please. Is there a in the room? I have some valuable things that I would like to keep secure.
Yes, please! I wouldn't want to miss the breakfast at eight o'clock!



Put these pictures in order



a. check in



c. flight



b. room service



d. porter

1				
	•			

	2.
--	----



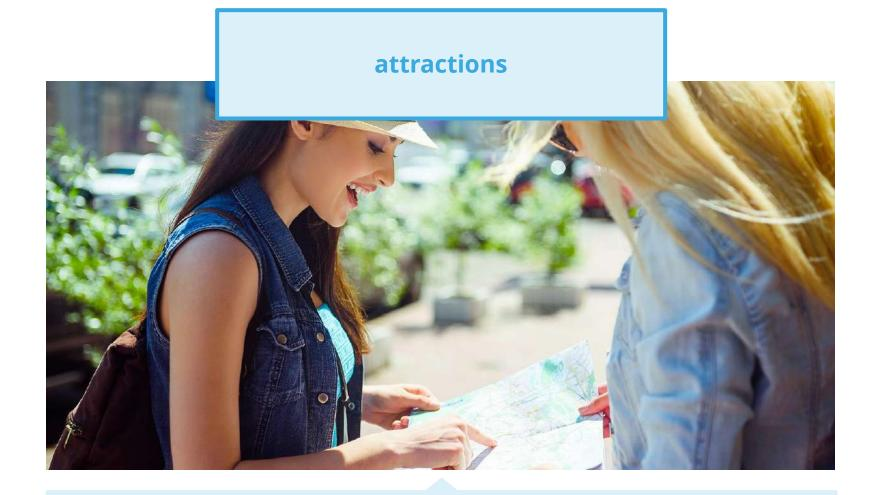


You can get some local tips from the **tourist information** office.

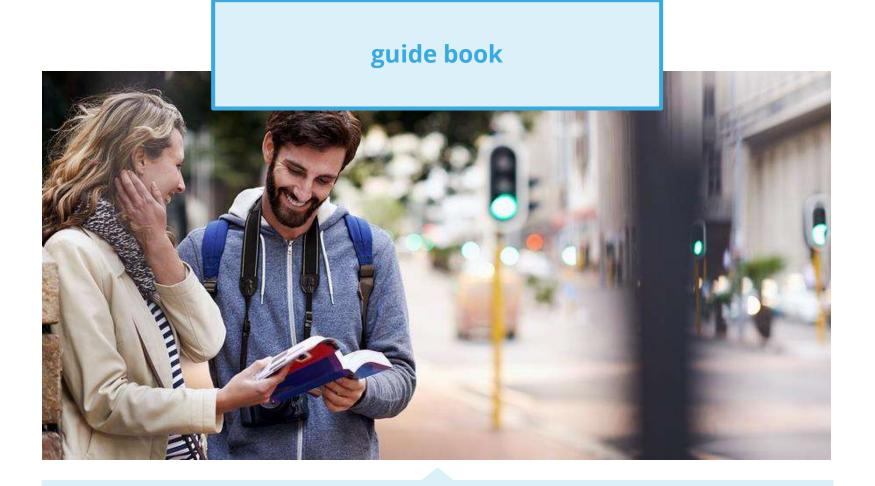




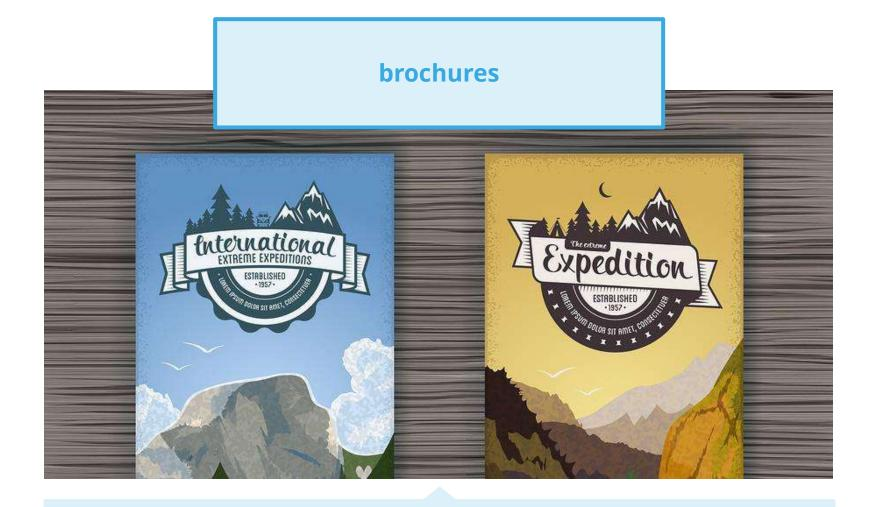
Don't forget to take in all the wonderful **sights** and places of interest.



The city is full of great **attractions** for tourists.



Check the **guide book** for top recommendations.



You can find several **brochures** for things to do in the hotel lobby.



Helpful information



The staff at the tourist information desk will be more than happy to help you.

They can tell you about all the interesting sights and attractions in the local area.





You can consult the guide book for the most popular things to do.

And if you still can't find what you're looking for, browse through the brochures at reception.





Sights and attractions



Think of **five** sights and attractions you can find in a tourist destination.



Amsterdam travel tips

When you visit Amsterdam, you should book into a **hotel** in the **city** centre. From there, you'll be near all the top **sights** and **attractions**. There are lots of museums and galleries, as well as beautiful canals and vibrant nightlife.

You should pick up a **guide book** before you come and make use of the several **tourist information** offices around the city. Check out the **brochures** at the hotel **reception**.









What should a tourist do in your city?

Answer the questions below with a classmate or your teacher.



Where's the best place to stay?

What are the top sights and attractions?

Can you recommend a good travel guide?



Describe it

- Choose one of the pictures below, and say five sentences to describe it.
- Your classmate must remember what you say!





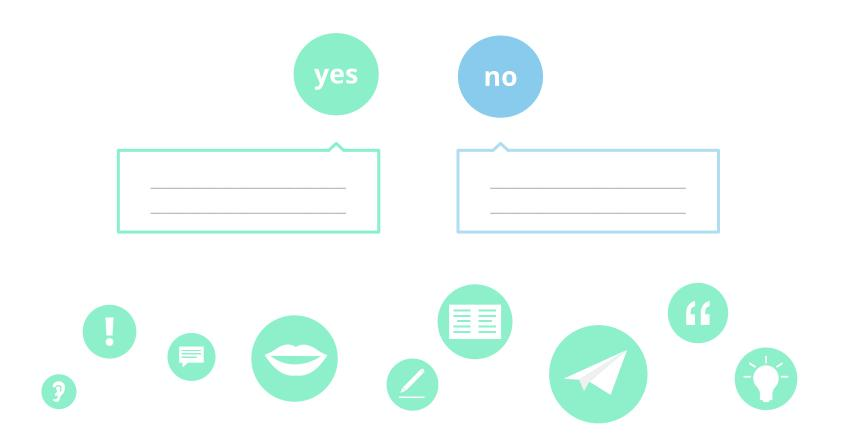






Reflect on the goals

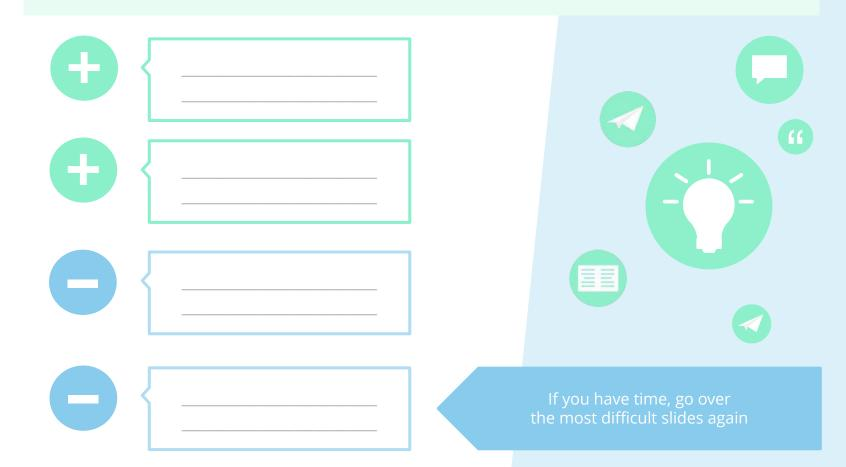
Go back to the second slide of the lesson and check if you have achieved all the goals of the lesson.





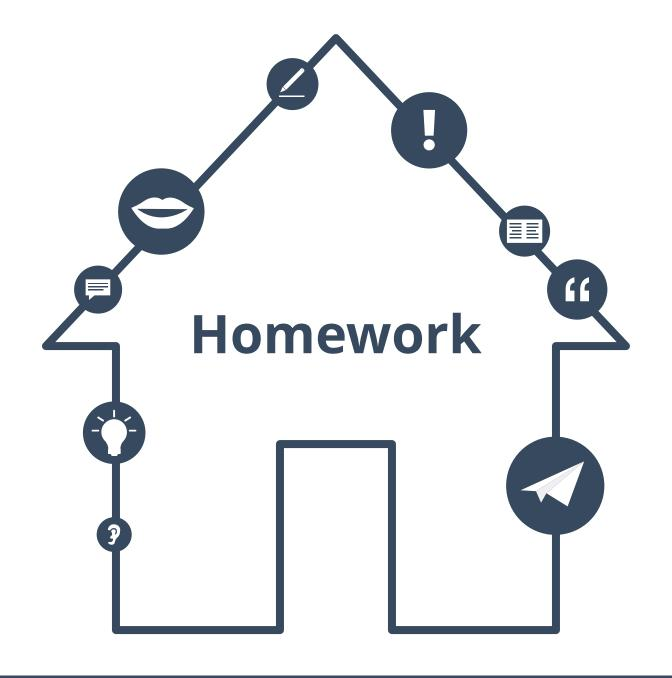
Reflect on this lesson

Think about everything you have seen in this lesson. What were the most difficult activities or words? The easiest?





Answer key





Match the sentences

1. Ring the bell at...

a. will tell you about the top sights and attractions.

2. The receptionist will...

b. to your room.

3. The porter will...

c. reception for service.

4. Here is the key...

d. for your valuable things.

5. There's a safe in the room...

e. help you to check in.

6. The tourist information desk...

f. top recommendations.

7. Consult the guide book for...

g. help you with your baggage.



Check the last five words of the lesson. Sort them into two lists. Give your lists a name.

List 1:	List 2:



Check the words of this lesson again: are there more nouns, verbs, adjectives or adverbs? Can you find three words for each list?

Nouns	Verbs	Adjectives or adverbs



My favourite words

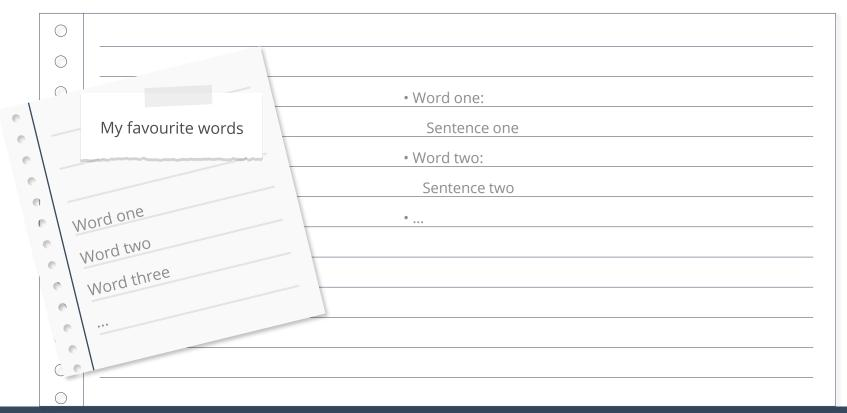
Choose five words from the lesson, and note them in your list of My favourite words.

0 0 0 0 0 0 0 0 0	My favourite words
0	Word one
0	Word two
	Word three
0	
0	
0	



My favourite words

Write a sentence for each word you have just written in your list of *My favourite Words*.





Sentences about myself

Choose five example sentences from this lesson. Copy them and write them about yourself.

Examples:
Hello! My name is
→ Hello! My name is John.
I like apples
→ I like bananas
···



Homework answer key



About this material

Find out more at www.lingoda.com



This material is provided by **lingoda**

lingoda Who are we?



Why learn English online?



What kinds of English classes do we offer?



Who are our English teachers?



How do our English certificates work?



We also have a language blog!